



LVRC

Low voltage rectangular connector



PRODUCT INTRODUCTION	2
LVRC 26 PIN	3
PLUG	4
SOCKET	5
HOW TO ORDER	7
LVRC 35 PIN	8
PLUG	9
SOCKET	10
HOW TO ORDER	12
LVRCK 35 PIN	13
PLUG	14
SOCKET	15
HOW TO ORDER	17
HVRC 12 PIN	18
PLUG	19
SOCKET	20
HOW TO ORDER	22

PRODUCT INTRODUCTION



Low Voltage Rectangular Connectors light weight, multiple coding positions, 26 & 35 position low voltage available, also we provide 12 position high voltage connectors are designed to meet USCAR-2, USCAR-37 specifications. With a current carrying up to 13A, 250V and 12 position up to 800V, the LVRC connectors can be used in many hybrid and electric vehicle device applications.

Receptacle can be front or rear mounted.





KEY FEATURES

Easy to install, reliable connection

Multiple coding positions

Contacts can be remove and replace by tools

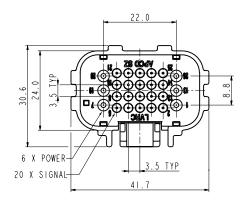
Sealing, IP67 mated

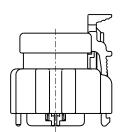
Economical

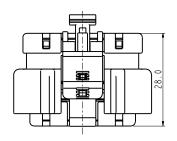
	MECHANICAL			
Durability	100 mating cycles max			
Wire range	Power: 18 to 14 AWG Wire insulation OD: 2.2 to 3.0 mm Signal: 22 to 18 AWG Wire insulation OD: 1.35 to 2.5 mm			
Connection type	Crimping			
	ELECTRICAL			
Rated current	Power: 13A Signal: 5A			
Rated voltage	250V AC / 300V DC			
Insulator resistance	≥ 100mΩ (500V DC)			
Temperature rise	≤ 55K			
E1	NVIRONMENTAL			
Temperature range	-40°C to 125°C			
Humidity	90% to 95%			
Sealing	IP67 (mated)			
Inflammability	UL94-V0			
	STANDARDS			
USCAR-2				
USCAR-37				
RoHS				
MATERIAL				
Housing	PA66			
Contacts	Copper alloy, tin plating			
Insert	Silicone			

26 PIN PLUG





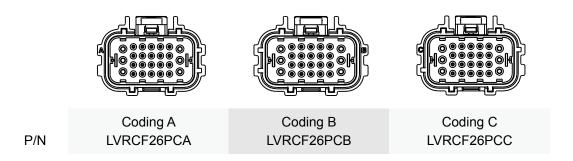




CONTACTS

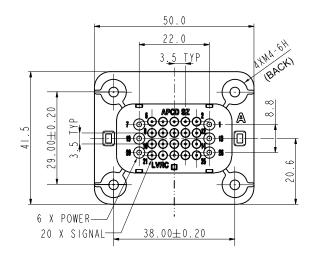
All connectors do not include contacts. Please order them separately (ref: P/N below)								
CONTACTS (Female cont	act)							
POWER (Female contact)	SIGNAL (Female contact)	SEAL (POWER)	SEAL (SIGNAL)					
P/N: LVRC16PC01S	P/N: LVRC20PC01S	P/N: LVRC16LP	P/N: LVRC20LP					
11.57±0.25	13.14.0.10	11.7 12.7 12.7 12.7 12.7 12.7 12.7 12.7	11.4					

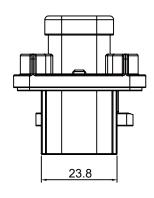
INSERT ORIENTATIONS

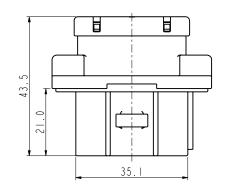


26 PIN SOCKET

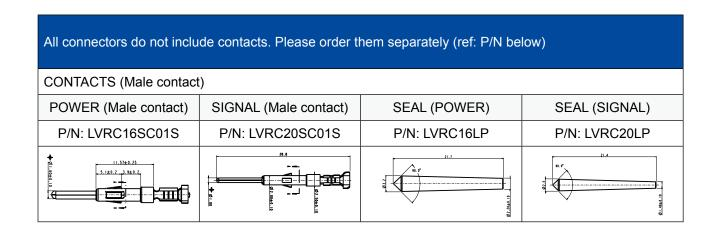








CONTACTS



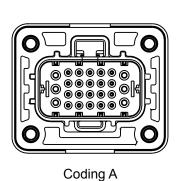
PANEL MOUNTING DIMENSION

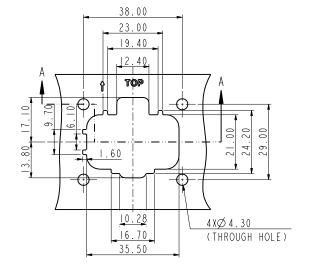
PART NUMBER

INSERT ORIENTATIONS

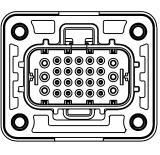
PANEL MOUNTING DIMENSION

LVRCM26SCRA

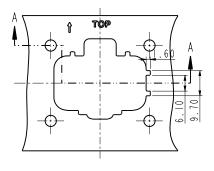




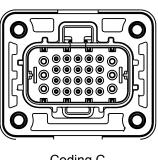
LVRCM26SCRB



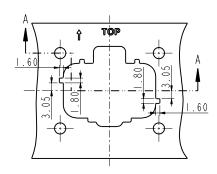
Coding B



LVRCM26SCRC



Coding C



HOW TO ORDER

PLUG

	LVRC	F	26	Р	С	Α
Contact type: F: Female contact						
Number of contacts: 26						
Connector type: P: Plug						
Connection type: C: Crimping						
Coding / Alternate position: A: Coding A B: Coding B C: Coding C						

SOCKET

	LVRC	M	26	S	С	R	Α
Contact type: M: Male contact							
Number of contacts: 26							
Connector type: S: Socket							
Connection type: C: Crimping							
Socket mounting type: R: Rear mounted							
Coding / Alternate position: A: Coding A B: Coding B C: Coding C							

LVRC 35 PIN





KEY FEATURES

Easy to install, reliable connection

Multiple coding positions

Receptaple available in front or rear mounted

Contacts can be remove and replace by tools

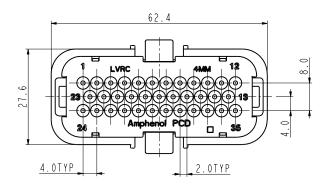
Sealing, IP67 mated

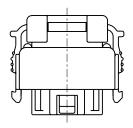
Economical

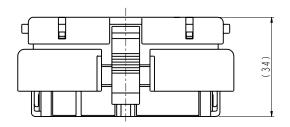
N	MECHANICAL		
Durability	50 mating cycles max		
Wire range	22 to 14 AWG Wire insulation OD: 1.7 to 2.7 mm		
Connection type	Crimping		
	ELECTRICAL		
Rated current	8A (22 to 16 AWG) 13A (14 AWG, 6POS LOADED, MAX)		
Rated voltage	250V AC		
Insulator resistance	≥ 100mΩ (500V DC)		
Temperature rise	≤ 55K		
ENVIRONMENTAL			
Temperature range	-40°C to 125°C		
Humidity	90% to 95%		
Sealing	IP67 (mated)		
Inflammability	UL94-V0		
•	STANDARDS		
USCAR-2			
USCAR-37			
RoHS			
	MATERIAL		
Housing	PA66		
Contacts	Copper alloy, tin plating		
Insert	Silicone		

35 PIN PLUG





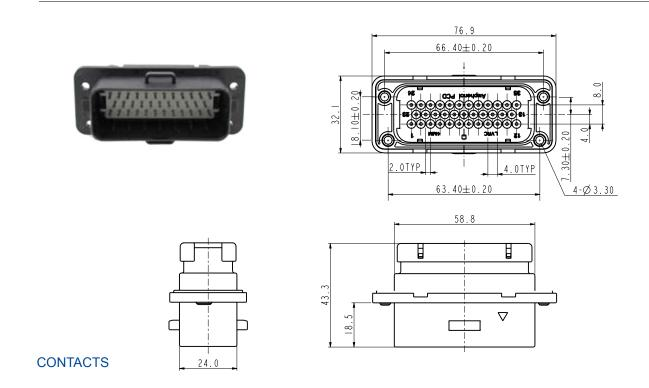


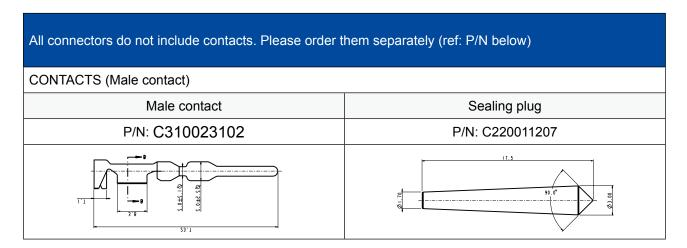


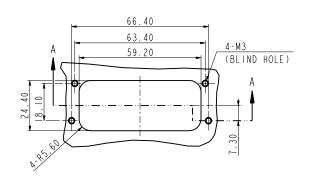
CONTACTS

All connectors do not include contacts. Please order them separately (ref: P/N below) CONTACTS (Female contact) Female contact Sealing plug P/N: C310023101 P/N: C220011207

35 PIN SOCKET: FRONT MOUNTED

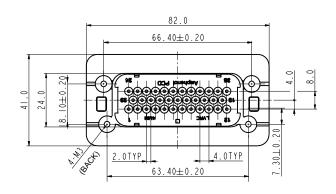


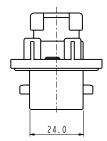


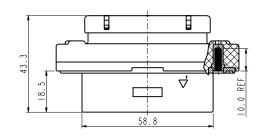


35 PIN SOCKET: REAR MOUNTED



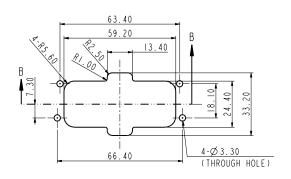






CONTACTS

All connectors do not include contacts. Please order t	hem separately (ref: P/N below)
CONTACTS (Male contact)	
Male contact	Sealing plug
P/N: C310023102	C220011207
23.7 	17.5 90.0°



HOW TO ORDER

HOW TO ORDER

PLUG

	LVRC	F	35	Р	С
Contact type: F: Female contact					
Number of contacts: 35					
Connector type: P: Plug					
Connection type: C: Crimping					

SOCKET

	LVRC	М	35	S	С	F
Contact type: M: Male contact						
Number of contacts: 35						
Connector type: S: Socket						
Connection type: C: Crimping						
Socket mounting type: F: Front mounted R: Rear mounted						





KEY FEATURES

Easy to install, reliable connection

Multiple coding positions

Contacts can be remove and replace by tools

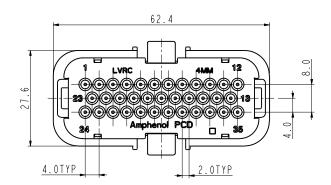
Sealing, IP67 mated

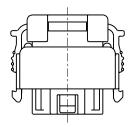
Economical

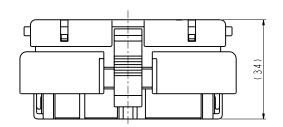
	MECHANICAL			
Durability	50 mating cycles max			
Wire range	22 to 18 AWG Wire insulation OD: 1.35 to 2.5 mm			
Connection type	Crimping			
	ELECTRICAL			
Rated current	5A			
Rated voltage	250V AC / 300V DC			
Insulator resistance	≥ 100mΩ (500V DC)			
Temperature rise	≤ 55K			
ENVIRONMENTAL				
Temperature range	-40°C to 125°C			
Humidity	90% to 95%			
Sealing	IP67 (mated)			
Inflammability	UL94-V0			
	STANDARDS			
USCAR-2				
USCAR-37				
RoHS				
MATERIAL				
Housing	PA66			
Contacts	Copper alloy, tin plating			
Insert	Silicone			

35 PIN PLUG



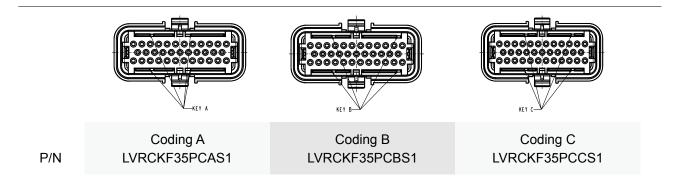




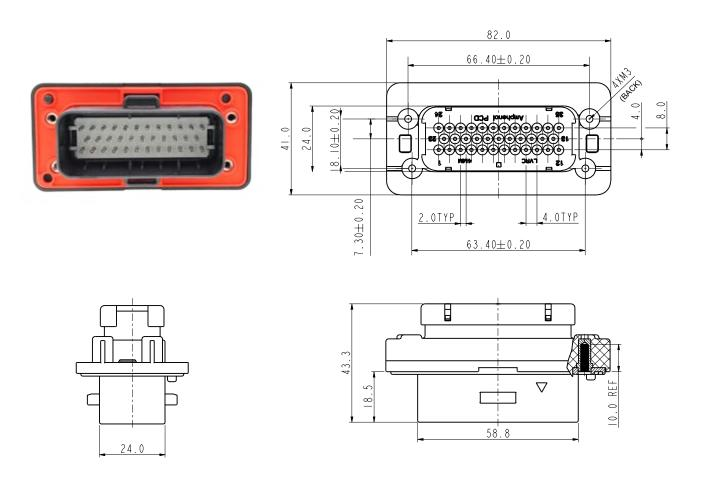


CONTACTS

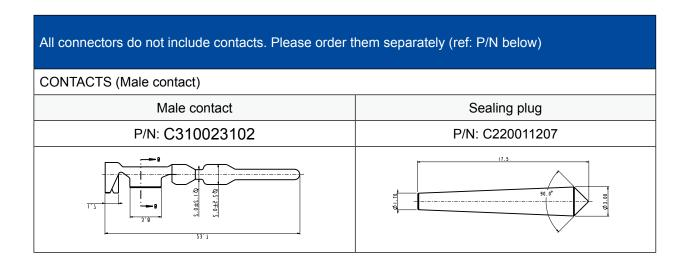
All connectors do not include contacts. Please order them separately (ref: P/N below) CONTACTS (Female contact) Female contact Sealing plug P/N: C310023101 P/N: C220011207

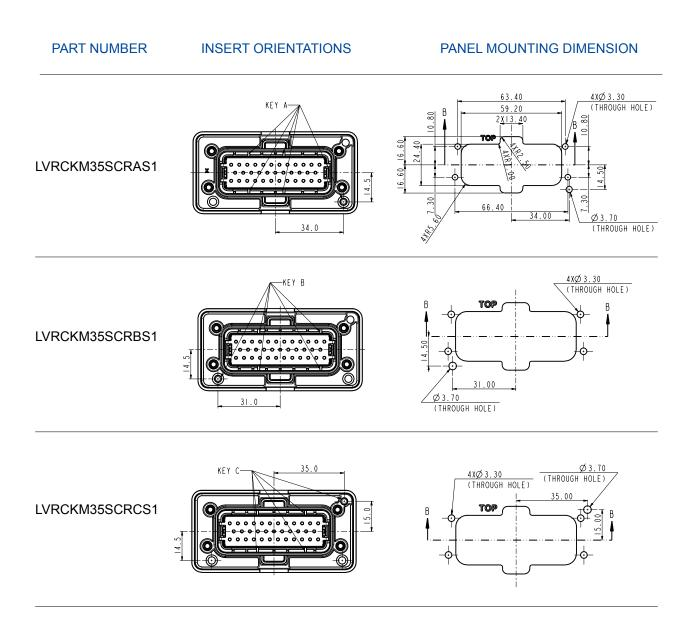


35 PIN SOCKET



CONTACTS





HOW TO ORDER

PLUG

	LVRCK	F	35	Р	С	Α	S1
Contact type: F: Female contact							
Number of contacts: 35	i						
Connector type: P: Plug							
Connection type: C: Crimping							
Coding / Alternate position A: Coding A B: Coding B C: Coding C	tion:						

SOCKET

	LVRCK	М	35	S	С	R	Α	S1
Contact type: M: Male contact								
Number of contacts: 35								
Connector type: S: Socket								
Connection type: C: Crimping								
Socket mounting type: R: Rear mounted								
Coding / Alternate position A: Coding A B: Coding B C: Coding C	n:							

HVRC 12 PIN







KEY FEATURES

Easy to install, reliable connection

Multiple coding positions

Contacts can be remove and replace by tools

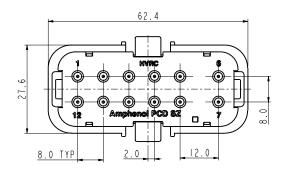
Sealing, IP67 mated

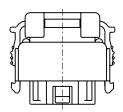
Economical

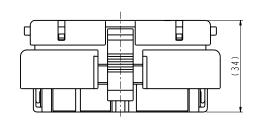
MECHANICAL					
Durability	50 mating cycles max				
Wire range	22 to 18 AWG Wire insulation OD: 1.35 to 2.5 mm				
Connection type	Crimping				
ELECTRICAL					
Rated current	5A				
Rated voltage	800V AC				
Insulator resistance	≥ 100mΩ (500V DC)				
Temperature rise	≤ 55K				
ENVIRONMENTAL					
Temperature range	-40°C to 125°C				
Humidity	90% to 95%				
Sealing	IP67 (mated)				
Inflammability	UL94-V0				
STANDARDS					
USCAR-2					
USCAR-37					
RoHS					
MATERIAL					
Housing	PA66				
Contacts	Copper alloy, tin plating				
Insert	Silicone				

12 PIN PLUG



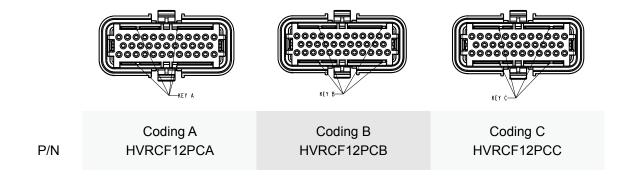






CONTACTS

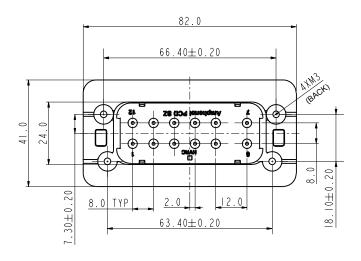
All connectors do not include contacts. Please order them separately (ref: P/N below)									
CONTACTS (Female contact)									
Female contact	Sealing plug								
P/N: C310023101	P/N: C220011207								
3.8	90.00								

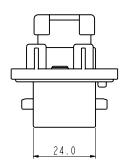


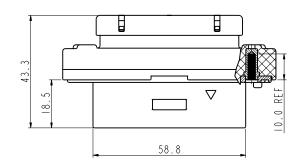
SOCKET

12 PIN SOCKET

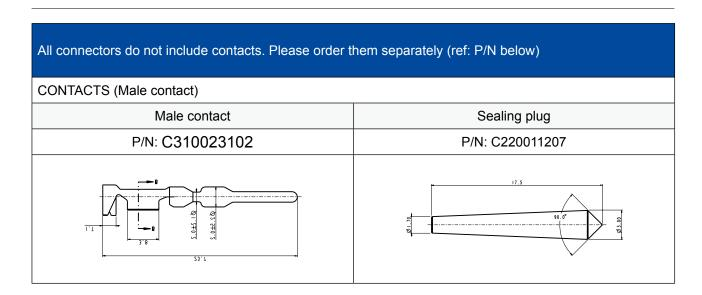








CONTACTS



PANEL MOUNTING DIMENSION

HVRCM12SCRB HVRCM12SCRB HVRCM12SCRC HVRCM12SCRC

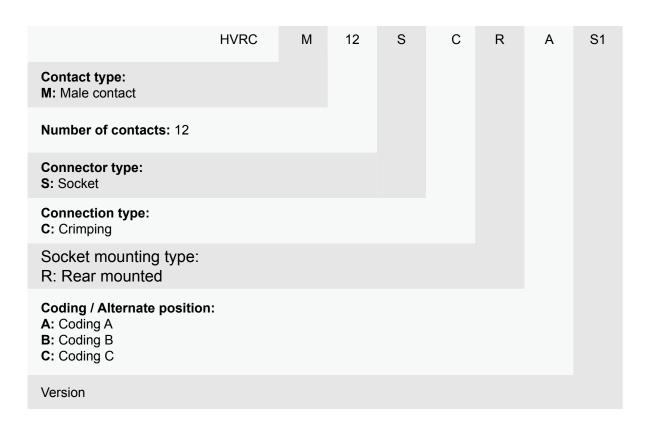
HOW TO ORDER

HOW TO ORDER

PLUG

	HVRC	F	12	Р	С	Α	S1
Contact type: F: Female contact							
Number of contacts: 12							
Connector type: P: Plug							
Connection type: C: Crimping							
Coding / Alternate positi A: Coding A B: Coding B C: Coding C	on:						
Version							

SOCKET





Amphenol PCD Shenzhen

Building C Da Gang Industrial Zone, Yu Tang Street Guang Ming District Shenzhen 518132 China

Tel.: +86 755-8173-8000

Email: inquiry@amphenolpcd.com.cn

www.amphenolpcd.com.cn

Notes:

Amphenol PCD Shenzhen has made every effort to ensure that the information contained in this catalog is accurate at the time of publication. Specifications or information stated in this publication are subject to change without notice.

Amphenol PCD Shenzhen reserves the right to clarify this catalog.